

Model No.:	FYLS-1204RGBC-CA
Date / Rev.	2022.01.06 / C

PRODUCT SPECIFICATION

Model No.: FYLS-1204RGBC-CA

Features:

- ■SMD Type
- Size (mm):3.20*1.00*1.50
- **■**Emitting Color:Ultra Red/Purea Green/Ultra Blue.
- ■Lens Color: Water clear.
- **■SMT** package
- Suitable for all SMT assembly and soldering method
- ■Pb-free Reflow soldering application
- RoHS Compliant
- SIDE LED
- MSL:4

Applications:

- **■**Light Strips
- LCD Backlight
- Decorative lighting
- Indicators
- Interior automotive
- Illuminations
- Mobile Phones









CUSTOMER APPROVED SIGNATURES	APPROVED BY	CHECKED BY	PREPARED BY

NINGBO FORYARD OPTOELECTRONICS CO.,LTD.

Add:No. 666 Jinghua Road, Hi-tech Park, Ningbo, Zhejiang, China Zip:315103

Tel: 0086-574-87933652 87927870 87922206

Fax: 0086-574-87927917

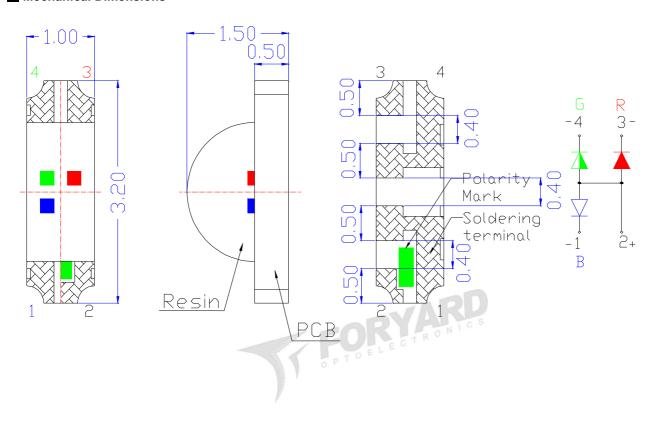
E-mail:Sales@foryard.com (General)

Http://www.foryard.com Page: 1/8

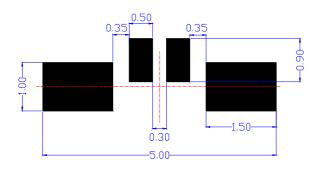


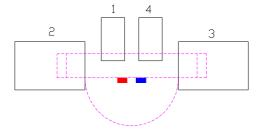
Model No.:	FYLS-1204RGBC-CA
Date / Rev.	2022.01.06 / C

Mechanical Dimensions



■ Recommend Soldering pad design(unit=mm)





Notes:

1. Dimension in millimeter, tolerance is ±0.10.

2.Angle:±5°

- 3. The specifications, characteristics and technical data described in the datasheet are subject to change without prior notice.
- 4. The drawing is different from the actual one, please refer to the sample.

Http://www.foryard.com Page: 2/8



Model No.:	FYLS-1204RGBC-CA
Date / Rev.	2022.01.06 / C

■ Absolute Maximun Ratings(Ta=25°C)

Parameter	Symbol		Unit		
	Syllibol		Ğ	В	Offic
Power Dissipation	PD	75	100	100	mW
Peak Forward Current*	IFP	100	100	100	mA
Continuous Forward Current	IF	30	30	30	mA
Reverse Voltage	VR		V		
Operating Temperature Range	Topr	-40~ +85			$^{\circ}$
Storage Temperature Range	Tstg	-40~ +85			$^{\circ}$

^{*1/10} Duty Cycle, 0.1ms Pulse Width

■ Typical Electrical &Optical Charcteristics(Ta=25°C)

Parameter	Color	Symbol	Test Condition	Min.	Тур.	Max.	Unit
	R			1.7	2.0	2.4	
Forward Voltage	G	V_{F}	IF=20mA	2.6	3.0	3.4	V
	В			2.6	3.0	3.4	
	R		-DVAK		630		
Peak Wavelength	G	λр	IF=20mA		520		nm
	В	OP	OELE		470		
	R			620	625	630	
Dominant Wavelength	G	λD	IF=20mA	520	525	530	nm
	В			465	470	475	
	R			90	150		
Luminous Intensity	G	lv	IF=20mA	400	500		mcd
	В			60	115		
Reverse Current		I _R	VR=5V			10	μA
Viewing Angle		2θ _{1/2}	IF=20mA		110		Deg

Material

Item	Color	Reflector	Wire	Encapsulate	Chip
	R				AlGaInP
Material	G	/	Gold	Ероху	InGaN/GaN
	В				InGaN/GaN

Note:

1.Luminous Intensity is based on the Foryard standards.

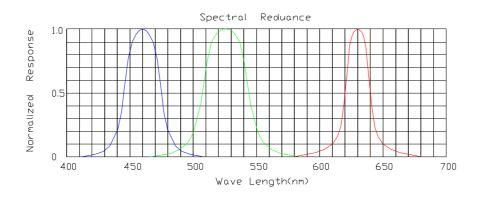
2.Pay attention about static for InGaN

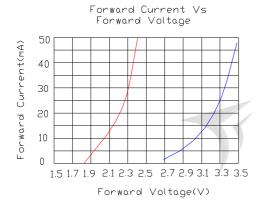
Http://www.foryard.com Page: 3/8

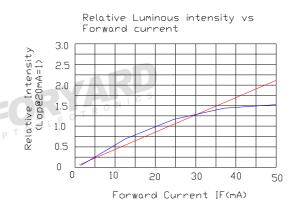


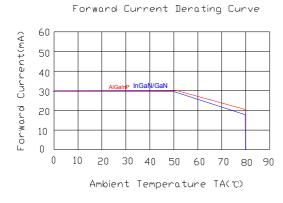
Model No.:	FYLS-1204RGBC-CA
Date / Rev.	2022.01.06 / C

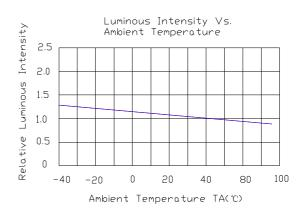
■ Electrical-Optical Characteristics-





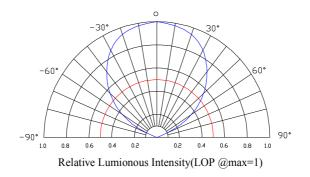






NOTE:25°C free air temperature unless otherwise specified

■ Radiation pattern-



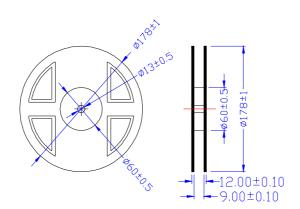
Http://www.foryard.com Page: 4/8



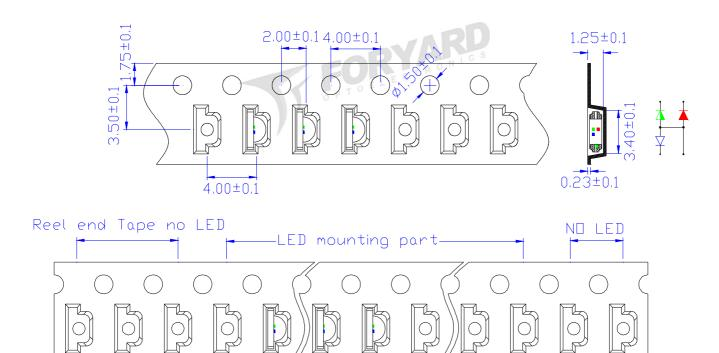
Model No.:	FYLS-1204RGBC-CA
Date / Rev.	2022.01.06 / C

■ Package-

1. Reel Dimension



2. Tape Dimension



Notice:

1. Tolerance unless mentioned is $\pm 0.2 \text{mm}$

Reel Lend Min 200mm

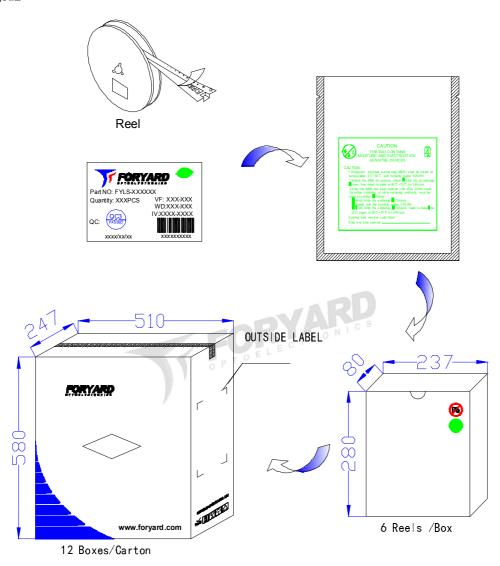
Http://www.foryard.com Page: 5/8


Reel Lend Min 200mm



Model No.:	FYLS-1204RGBC-CA
Date / Rev.	2022.01.06 / C

3. Packing Diagram





OUTSIDE LABEL

Notice:

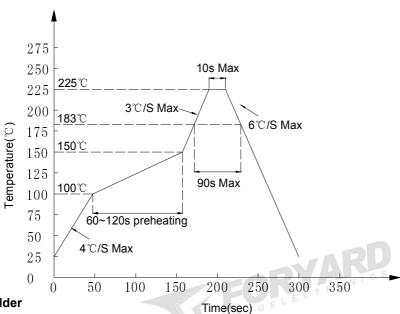
- 1.Quantity:3000 PCS/Reel
- 2. The specifications are subject to change without notice. Please contact us for updated information.

Http://www.foryard.com Page: 6/8

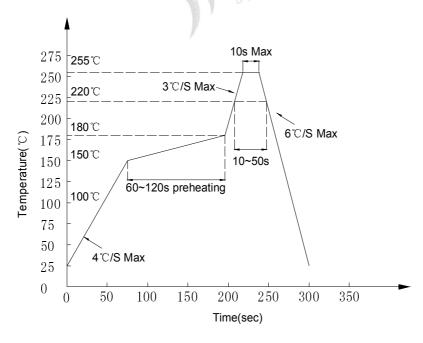


Model No.:	FYLS-1204RGBC-CA
Date / Rev.	2022.01.06 / C

- Soldering Characteristics-
- Reflow Soldering
- Lead Solder



• Lead-free Solder



Notes:

- 1.Although the recommended soldering conditions are specified in above table, reflow or hand soldering at the lowest possible temperature is desired for the LEDs.
- 2.A rapid-rate process is not recommended for cooling the LEDs down from the peak temperature.
- 3.All temperatures refer to solder Pad.

Hand Soldering

Soldering temperature	300℃ Max. (25W Max.)	One time olny
Soldering time	5 ±1sec	One time only

Http://www.foryard.com Page: 7/8



Model No.:	FYLS-1204RGBC-CA
Date / Rev.	2022.01.06 / C

■ Handling of Silicone Resin LEDs-

Handling Indications

When handling the product, do not touch it directly with bare hands as it may contaminate the surface and affect on optica characteristics. In the worst cases, excessive force to the product might result in catastrophic failure due to package damage and/or wire breakage.



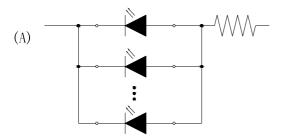
When handling the product with tweezers,LEDs should only be handled from the side and make sure that excessive force is not applied to the resin portion of the pordct. Failure to comply can cause the resin portion of the product to be cut,chipped,delaminated and/or deformed, and wire to be broken, and thus resulting in catastrophic failure.

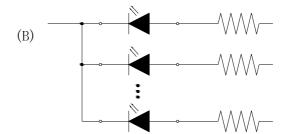




■ Recommended circuit-

• In designing a circuit, the current through each LED must not exceed the absolute maximum rating specified for each LED. It is recommended to use Circuit B which regulates the current flowing through each LED. In the meanwhile, when driving LE with a constant voltage in Circuit A, the current through the LEDs may vary due to the variation in forward voltage(VF) of the LEDs. In the worst case, some LED may be subjected to stresses in excess of the absolute maximum rating.





• This product should be operated in forward bias. A driving circuit must be designed so that the product is not subjected to either forward or reverse voltage while it is off. In particular, if a reverse voltage is continuously applied to the product; such operation can cause migration resulting in LED damage.

■ Storage-

- Storage Conditions
- 1.Unopened moisture barrier bag (MBB) shall be stored at temperature below 5℃~30℃, with humidity below 60%RH.
- 2.Before the MBB be opened, check if have the air leakage, if have, then need to bake at 65 ℃ ~70 ℃ for 24hours.
- 3.After the MBB has been opened, the LEDs which need for reflow soldering or other soldering methods, must be used according to below:
 - a: Must finish the soldering in 72hours
 - b: Stored with the humidity below 30%RH
 - c: If not finish the soldering in 72hours, need to bake the LED again at 65 °C~70 °C for 24hours